

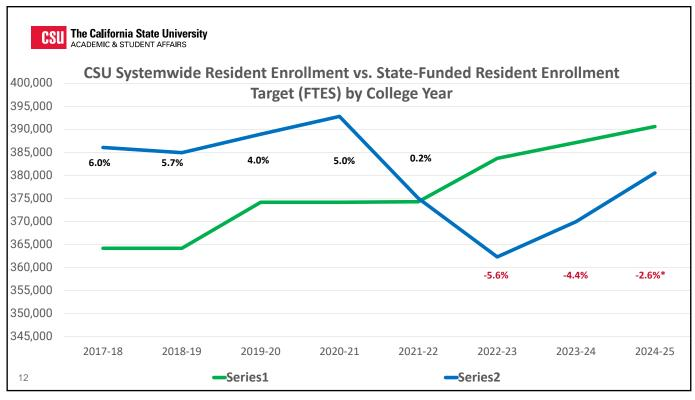
# The California Cradle-to-Career Data System and CSU Enrollment Planning

CSU Board of Trustees Committee on Educational Policy—Item 5 November 20-21, 2024



1

1





## **Mary Ann Bates**

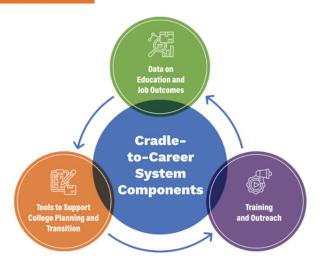
**Executive Director California Cradle-to-Career Data System** 



\_

The Cradle-to-Career Data System seeks to foster evidence-based decision-making to help Californians build more equitable futures and empower individuals to reach their full potential.

# What Are We Building?





5

## Background

**2019:** California enacted the <u>Cradle-to-Career Data System Act</u>, which called for the establishment of a state longitudinal data system to link **existing** education, social services, and workforce information.

2020-2021: A collaborative 18-month planning process. 100+ public meetings.

**2021**: AB 132 established the Cradle-to-Career Data System in the Government Operations Agency and the Governing Board was seated.

**2022-2023:** Design, build, and implementation, first data submission and ingestion.

2024: Public engagement and analytical tool development.



## **C2C's Data Partners**



































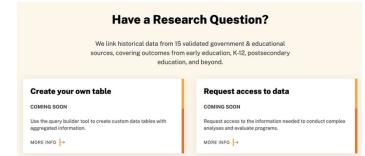


# **Analytical Data Tools**

Three ways to access:

- Dashboards
- Query builder
- Research request process

https://c2c.ca.gov/





### **Practical Tools for Students & Families**

#### CaliforniaColleges.edu

Students shouldn't face barriers in applying for college and financial aid



#### eTranscript California

It should be easier for students to get credit for the work they've done





# **Data System Progress**

All scheduled data providers submitted data for the regular annual March submission:







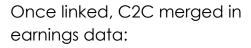


Commission on


















#### **Direct Admissions Pilot**

- Direct admission of all CSUeligible seniors in Riverside County (RCOE) high schools before they initiate an application
- Fall 2025 admission at 10 universities: Channel Islands, Chico, East Bay, Humboldt, Maritime, Monterey Bay, San Bernardino, San Francisco, San Marcos and Sonoma



11

11



## Why Now? Why RCOE?

- California Cradle-to-Career (C2C) Data System can provide the data and support needed
- RCOE high school students have had CaliforniaColleges.edu accounts since 2020 – the data is available to determine CSU eligibility
- Riverside County has more than 2 million residents, including more than 431,000 students
- Riverside County is racially, ethnically and economically representative of the state







12



# The Great Admissions Redesign

- \$750,000 implementation grant from the Lumina Foundation
- Increase student outreach and communication via
   CaliforniaColleges.edu
  - 9th 11th grade communications
  - · 12th grade direct admissions
  - Electronic high school transcripts



13





## **CSU Strategic Enrollment Plan**

**CSU Strategic Enrollment Advisory Council** 

- Convening July 2024 through June 2025
- · Supported by Education Strategy Group (ESG) and other partners
- Council members are leaders at:
  - CSU campuses
  - Cal State Student Association
  - Academic Senate of the CSU
  - California Community Colleges
  - Local community and educational organizations

14

